By Appointment

Mike Tilly 816-309-0676 2021

Chris Tilly 816-914-6829

STONE VENEER CATALOG

-NATURAL & HANDCRAFTEDTHIN & FULL BED DEPTH VENEERS



INSTALLATION AVAILABLE
Custom Orders Welcome

BuildersSelectStoneCompany.com

SERVICING THE DESIGN/BUILD INDUSTRY SINCE 2004

SERVICING THE DESIGN/BUILD INDUSTRY SINCE 2004

BUILDERS - ARCHITECTS - DESIGNERS - DEVELOPERS - CONTRACTORS

Who are we? BUILDERS SELECT STONE COMPANY is a natural stone thin veneer saw shop.

Installation available. Our Stone Masons are **OSHA 10 & OSHA 30 Certified.**

We have a team of dedicated sawing professionals in two locations with over 50 years of collective sawing experience and an executive team with over 100 years combined experience in the masonry/veneer industry.

Accurately quoted shipments can be the difference between making money, and losing money.

We collect stone from all over the Western U.S. We are constantly working with our vendors to provide you with the best natural stone material available.

Each stone that we cut is quality controlled and then hand-washed. All of our stone is under 15lbs / square foot required for masonry veneer products.

Price component is one of value, but time is money and there are many ways "cost effective" stone can end up costing you more.

Contractors and masons work hard to stay on schedule and accurately quoted shipments can be the difference between making money, and losing money. Of course it's never fun to end up short on a job because of bad or broken material. Even pallet quality can affect your stone's ability to arrive on time and in one piece. We take a holistic approach to our business, engaging all facets of the customer experience—price, service, dependability, and ingenuity.

We look forward to the opportunity to not only service your design/build needs, but to build a lasting relationship with you and your company as your "go to" for all of your hardscape needs...

Thank you, Mike & Chris Tilly

All of our product is "Made in the USA"











MEMBER



www.BuildersSelectStoneCompany.com

Mike Tilly (816) 309-0676 mtilly@buildersselectstoneco.com

Chris Tilly (816) 914-6829 ctilly@buildersselectstoneco.com

SERVICING THE DESIGN/BUILD INDUSTRY SINCE 2004

BUILDERS - ARCHITECTS - DESIGNERS - DEVELOPERS - CONTRACTORS

Introducing

WILDHORSE SWIRL

SCHOOL SUCH

Available in sizes

4' x 7' &

4' x 10'







BUILDERS - ARCHITECTS - DESIGNERS - DEVELOPERS - CONTRACTORS

Introducing

DAMASCUS MARBLE

Available
in sizes
4' x 7'
&
4' x 10'





INTRODUCTION NATURAL STONE THIN VENEER

Thin stone veneer flats fabricated by sawing the face of full veneer 1" +/- 1/4" thick Approximate weight: 12.51bs sq'

Approximate coverage: 150 – 160 sq' per ton

Sold by sq' used in exterior and interior applications

Thin veneer corners made specifically for corner applications @ 90-degree angle on the sawn back side of the stone 6" - 12" long with a 2" - 4" return.

Conceals actual thickness of the veneer stone.

Maintains consistency with desired pattern throughout corners.

Sold by Linear foot, used for exterior and interior applications.

Modern stone sealers are divided into 3 broad types:

Topical sealers

Generally made from polyurethanes, acrylics, or natural wax.[2] These sealers may be effective at stopping stains but, being exposed on the surface of the material, they tend to wear out relatively quickly, especially on high-traffic areas of flooring.

This type of sealer will significantly change the look and slip resistance of the surface, especially when it is wet. These sealers are not breathable i.e. do not allow the escape of water—vapor and other gases, and are not effective against salt attack, such as efflorescence and spalling.

Penetrating sealers

The most penetrating sealers use siliconates, fluoropolymers and siloxanes, which repel liquids. These sealers penetrate the surface of the stone enough to anchor the material to the surface. They are generally longer lasting than topical sealers and often do not substantially alter the look of the stone, but still can change the slip characteristics of the surface and do wear relatively quickly. Penetrating sealers often require the use of special cleaners which both clean and top up the repellent ingredient left on the stone surface. These sealers are often breathable to a certain degree, but do not penetrate deeply enough (generally less than 1mm) to be effective against salt attack, such as efflorescence and spalling.

Impregnating sealers


Uses silanes or modified silanes. These are a type of penetrating sealer, which penetrate deeply into the material, impregnating it with molecules which bond to the capillary pores and repels water and / or oils from within the material. Some modified silane sealers impregnate deeply enough to protect against salt attack, such as efflorescence, spalling, picture framing and freeze-thaw spalling. Some silane stone sealers based on nanotechnology claim to be resistant to UV light and higher pH levels found in new masonry and pointing.[3] A good depth of penetration is also essential for protection from weathering and traffic.

Reference;

http://pubs.naturalstoneinstitute.org/pub/2db37119-9ce6-b33a-9f1e-4b687a921f80



Hvailable in Thin & Full Bed Depth



Custom Finishes & Dimension's

Available upon request & Pricing upon request We offer chopped natural edging, and wall stone, stand up-select,

Call for Pricing & Availability

PRIVATE LABEL

Hvailable in

Natural Stone Veneer Thin & Full Bed Depth Veneer































PRIVATE LABEL

Mailable in

Natural Stone Veneer Thin & Full Bed Depth Veneer

































Mailable in

$N_{atural} \; S_{tone} \; V_{eneer} \overset{T_{hin} \, \& \, Full}{\mathscr{B}_{ed} \, D_{epth} \, V_{eneer}}$




























NATURAL STONE VENEER







VAIL CREEK

MBERLINE



Hvailable in Thin & Full Bed Depth Veneer

NATURAL STONE VENEER	HEIGHTS	LENGTHS
Agave	1" - 5"	4" - 24"
Alpenglow	4" - 14"	4" - 24"
Apache	4" - 14"	4" - 24"
Blue Moon		
Bridger	4" - 13"	4" - 24"
Canyon Creek	2" - 5"	6" - 20"
Cheyenne	2" - 12"	6" - 24"
Cottonwood Canyon	4" - 14"	4" - 24"
Deep Forest	4" - 12"	4" - 24"
Julian	4" 13"	4" - 24"
LeFlore County		-
Liberty	4" - 14"	6" - 24"
Lionshead	2" - 10"	TM 6" - 20"
Prairie Hills	4" - 12"	4" - 20"
Rustic Ranch	2" - 10"	6" - 20"-
Sebastian	4" - 12"	4" - 24"
Shady Lane	1" - 6"	4" - 24"
Summit	1" - 6"	4" - 24"
Sunset Bronze	2" - 8"	6" - 24"
Swan River	4" - 12"	4" - 20"
Timberline	4" - 12"	4" - 20"
Winecellar		

WISCONSIN LABEL SAMPLE BOARD FOR PAGES 9-29

AVAILABLE IN THIN & FULL BED DEPTH VENEER





OAKFIELD NIAGRA LEDGE OAKFIELD STONEGATE



COTTAGE MANOR



NIAGRA LEDGE



HONEYBROOKE



OAKFIELD STONEGATE TUMBLED




ALPINE



TUMBLED STONEG-



OAK WEBWALL



OAKFIELD ROCKWOOD




ANTIQUE CAMBRIA



ROCKWOOD



OAK CAMBRIDGE



OAK NIAGRA



RUSTIC



PRAIRIE STONEGATE



PRAIRIE LEDGE







THIN BRICK

Available in Modular, Queen & King, does not include all colors (Please contact for details)

Thickness is 5/8" or 3/4"





AUTUMN GOLD



WISCONSIN LABEL AVAILABLE IN THIN & FULL BED DEPTH VENEER







ALPINE BLEND

WISCONSIN LABEL

AVAILABLE IN THIN & FULL BED DEPTH VENEER









WISCONSIN LABEL

AVAILABLE IN THIN & FULL BED DEPTH VENEER

ANTIQUE CAMBRIAN

















CAMBRIDGE BLEND

WISCONSIN LABEL





Castle Ridge


WISCONSIN LABEL AVAILABLE IN THIN & FULL BED DEPTH VENEER

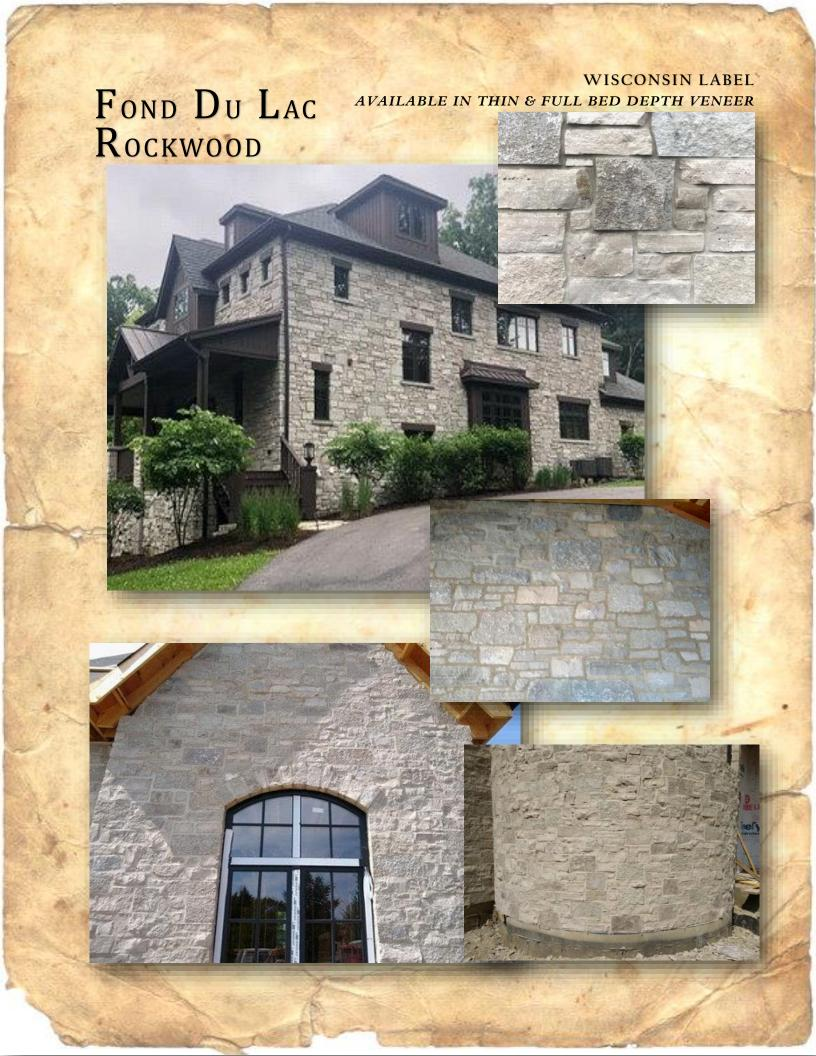


CHARCOAL CUSTOM BLEND










AVAILABLE IN THIN & FULL BED DEPTH VENEER


CHESTNUT WEBWALL



Tumbled Fond Du Lac Dimensional "Niagara Ledge"








WISCONSIN LABEL

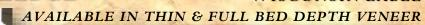
FOND DU LAC WEBWALL





OAKFIELD NIAGRA LEDGE


WISCONSIN LABEL














Rockwood Blend - Sawn & Machine Cut Height

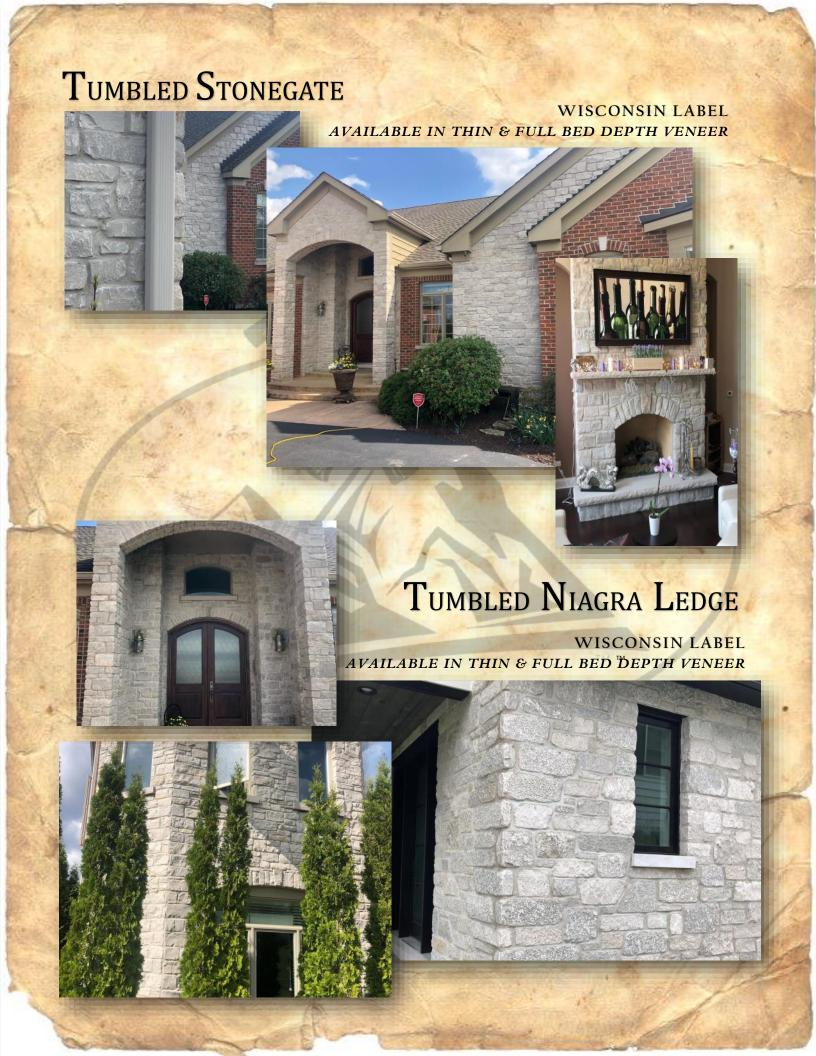
WISCONSIN LABEL

AVAILABLE IN THIN & FULL BED DEPTH VENEER









HANDCRAFTED THIN VENEER







Made in Missouri

== & beautiful across the nation

BUILDERS SELECT STONE COMPANY

are proud to announce that we have been selected by

CASTLE STONE Architectural Stone

out of St. Louis, Missouri as

Exclusive Distributors

to the Kansas City and surrounding areas, in addition to out of state projects

Inspired by nature and handcrafted to represent the real stone from which they are cast.

Derived from Natural products,
this architectural stone line is
manufactured using a blend of Portland
cements, iron-oxide dry pigments,
specialty light-weight aggregates and
other proprietary ingredients that add
strength and durability, as well as a
natural feel and texture.

Choose from a variety of stone styles, including Limestone, Shale, Fieldstone, Weathered Edge, Mountain Ledge, Cut Lime, and Thin Brick—

Due to the lightweight composition of our veneer stones, expensive extensions or reinforcements are not required for your home or commercial building, which is yet another benefit of our architectural stone. Ideal for commercial and residential applications and for any interior or exterior application.

We have a wide selection of colors to choose from or we have the capability to custom color your stone selection.

Whether it is for exterior use on your home or retail shop, patio & grill areas, entrance monuments & columns, or for interior uses, like fireplaces, stairways, wine cellars, bars or kitchen islands, there is a stone veneer designed for your next project.

Mike Tilly Phone 816-309-0676 mtilly@buildersselectstoneco.com

Chris Tilly Phone 816-914-6829 ctilly@buildersselectstoneco.com

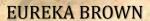
ASHLAR

Made in Missouri beautiful across the nation











SUEDE




BUCKSKIN



Made in Missouri













Cut Lime Made in Missouri





Commercial Property Featuring
Cocoa Beach Cut Lime

CUT LIME CAPPUCINO



COCOA BEACH




CAPPUCCINO



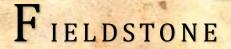
CHARDONNAY





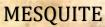








SANDY BROWN







LIMESTONE

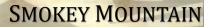




NATURAL



SUEDE







* beautiful across the nation



CARMEL





MOUNTAIN LEDGE

Made in Missouri beautiful across the nation



CARMEL



SMOKEY MOUNTAIN

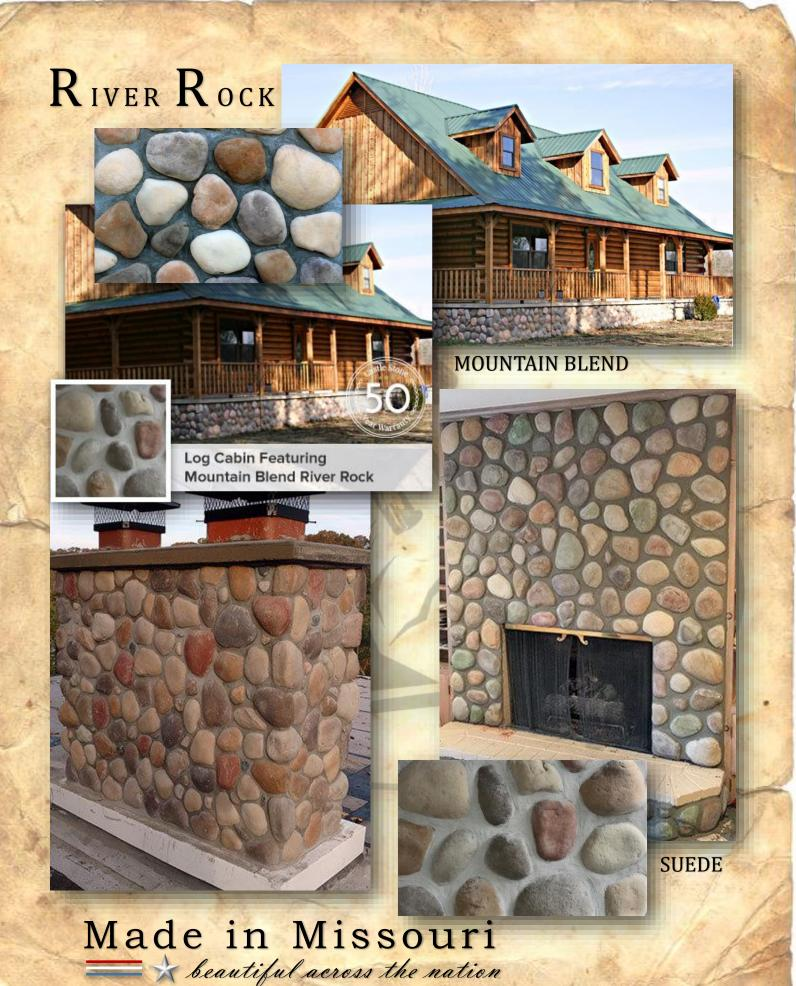


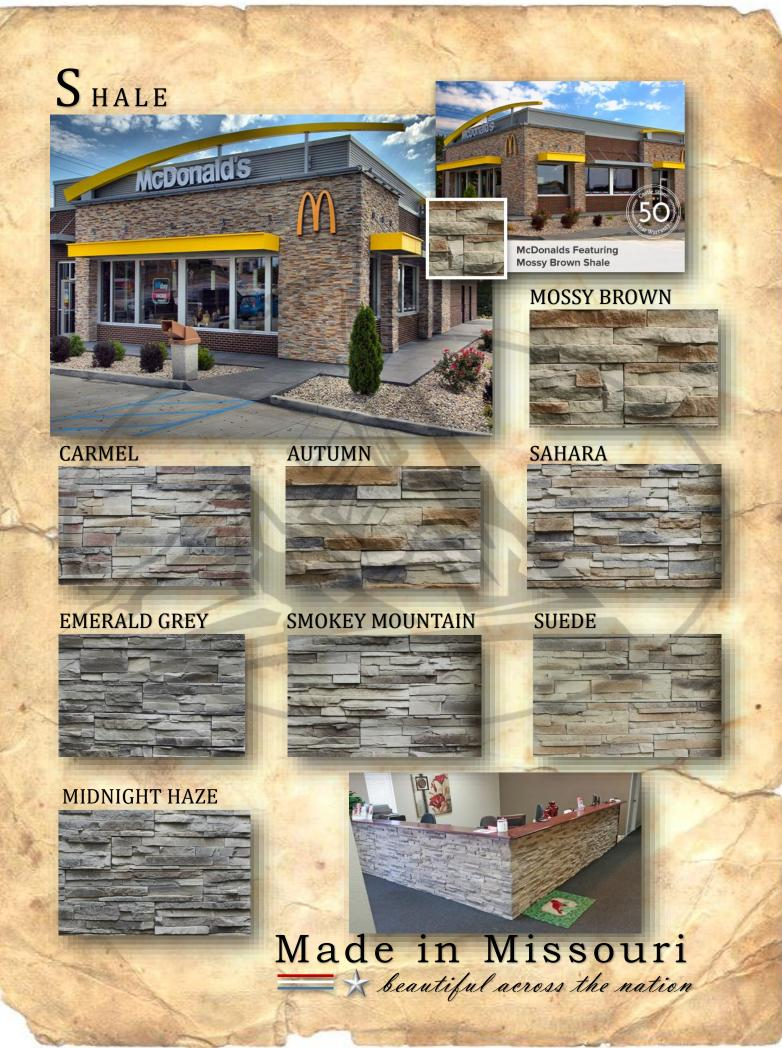
SUEDE



CANYON GREY







Made in Missouri

Weathered Edge & beautiful across the nation

WEATHERED EDGE-CANYON GREY

WEATHERED EDGE-SUEDE

WEATHERED EDGE-MIDNIGHT





Our Services

We offer installation; our stone masons are OSHA 10 / 30 Certified and can work with any stone in the industry.

BUILDERS SELECT STONE COMPANY is your one stop shop for your projects all natural hardscape material's. We remove the middleman so that you will pay less, for more!

We have; minimal overhead, our cellphones, our fuel; we do not set on a fancy retail lot offering you a "snippet" below retail pricing to cover "massive" overhead. Overhead that includes YOU paying for payroll, leasing of property, at least 3 insurances, maintenance of equipment, leasing or purchasing of equipment, delivery trucks, utilities, upkeep, office supplies, and get this!

YOU pay for THEIR inventory! These are all dollars that are compounded onto the price tag that you pay in a "retail" service setting.

We provide; Volume purchasing + money saved + convenient shopping (us) + personal convenient inventory + more time on the job + more profitable margins = HIGHER GROSS REVENUE!!

Anyone can sell rocks! It takes seasoned and professional knowledge.

We KNOW being in the trenches. We have been on the job sites and we have worked them. We also know the investment you make to stay on schedule, your time, and with product on site, readily available, in quality, pricing (for you to retain profit), application, the ability to read blueprints, and determine your necessary requirements for each project.

TN

Our services include stocking your inventory with your go-to products (your best sellers) having readily available inventory for your projects save you from delay on your jobsite, assessing your quantity and being prepared, without delay so that your project runs smoothly, and efficiently, and comes in on time!

Schedule permitting, we can personally coordinate all your loads and personally be on-site, when delivered for quality assurance, placement of product, and to ensure that you are satisfied with your hardscape materials.

You get our complete undivided attention from the time we meet and thereafter. We are also here for technical support with 30+ years combined industry experience. We realize your investment, your time, your quality to detail. We have one focus; client satisfaction and our solid commitment to keep your project running on schedule and stocked with the best quarry direct product in the industry, all delivered to you, on time.

So, the next time that you pull up to one of those "open from, to closed" establishments, remember this, you pay handsomely just to walk through the door.

Our Promise is simple,

To service each artist, individually with quality, service, and pricing.

We sincerely look forward to serving you,

mtilly@buildersselectstoneco.com

Mike Tilly (816) 309-0676

ARTISAN"
HOMETOUR
GREATER KANSAS CITY

Chris Tilly (816) 914-6829

HOMES

MEMBER

HOME BUILDERS ASSOCIATION

ctilly@buildersselectstoneco.com





www.BuildersSelectStoneCompany.com